



- ! "#\$%&''&()\$&'\$\*(\$+%, (-+#\$\*.+\$, +(,/+\$0)1\$2(%%")&\*&+'\$-&\*.\$-.(%\$-+\$-(#34 +).0)2&)5\$\*.+\$+1"20\*&()0/\$+6,+#&+)2+\$\*.#("5.\$,/0))&)57
  - ! ''#\$%&'()\$\*&+', -.)#'/'0#)123).4
  - ! 5. '67)#\$426. '12. %)'8\$&'9::; +'9<='&)\$#1'6>')?7)#2). %)
  - ! @6%\$4)3'2. 'ABC\*2. +', ('
  - ! D6#E' 24F'G+: : : = '3214#2%41'\$%#611'4F)'%6B. 4#&
  - ! O#6H23)1'. \$426. \$\*'7)#17)%42H)'-24F'. BI )#6B1'%\$1)'14B32)1'∕'\*)116.1' \*)\$#.)3
  - ! J6<sup>\*</sup>)'7#6H23)#'6>').#6<sup>\*\*</sup>I).4'7#6K)%426.1'>6#'4F)'J4\$4)'6>',F26







Longstanding Client Relationships

- , F26'L\$%2\*242)1'M6.14#B%426.'M61 I 21126.+'GNNO
  P\$%%B#\$%&'#\$4)'-24F2.'QR'\$H)#\$S)T
- , \*). 4\$. S& @6%\$\*'J%F66\*1+', (+'GNNO' P\$%%B#\$%&'#\$4)' – 24F2. '\*)11'4F\$. 'GR'U GRT
- D2\*\*2\$1 1CB#SUV\$1 )1'M24&'M6B. 4&'J%F66\*1+'WX+'9: : Q
  P\$%%B#\$%&'#\$4)' 24F2. 'GU9RT
- Y) 'X\*C\$. &UO\*\$2. '@6%\$\*'J%F66\*1+', (+'9: : N P\$%%B#\$%&'#\$4)' - 24F2. 'GRT
- ABC\*2. 'M24&'J%F66\*1+', (+'9: G<'</li>
  P\$%%B#\$%&'#\$4)' 24F'\*)11'4F\$. 'GR'U GRT


25+ repeat clients as well












#### National and State Trends


- □ In US enrollment projected to increase by 3%
- \_\_\_\_Increases in Southeast & West
- \_\_ Northeast & eastern Midwest an orthogen most alad had.
- \_ MA\_ decrease of 4%













#### Comparison to October 2016 Projections

	&' ()*&' +	&' ()*&' +		
! "#\$%		123%"+45	6788%''%9-%	5%"-%9.#:%
ļ	''#\$	""%	&'	&#(\$) *</td></tr><tr><td>+</td><td>""+</td><td>н , , ,</td><td>&+''</td><td>&''(' '' *</td></tr><tr><td>#</td><td>''%%</td><td>''\$%</td><td>&+-</td><td>&#<b>(</b>\$'' *</td></tr><tr><td></td><td>")'</td><td>"'#</td><td>&''''</td><td>&278.35v</td></tr><tr><td></td><td></td><td></td><td></td><td></td></tr><tr><td></td><td></td><td></td><td></td><td></td></tr><tr><td></td><td></td><td></td><td></td><td></td></tr><tr><td></td><td></td><td></td><td></td><td></td></tr><tr><td></td><td></td><td></td><td></td><td></td></tr><tr><td></td><td></td><td></td><td></td><td></td></tr><tr><td></td><td></td><td></td><td></td><td></td></tr><tr><td></td><td></td><td></td><td></td><td></td></tr><tr><td></td><td></td><td></td><td></td><td></td></tr><tr><td></td><td></td><td></td><td></td><td></td></tr><tr><td></td><td></td><td></td><td></td><td></td></tr></tbody></table>






#### Historical Enrollment – down 1% over last 10 years


ļ	"#\$	"#"	"#%	"&"	""\$	"%\$	"\$#		"%\$	"%(
)	"#*	"')	"&#</td><td>*** &</td><td>"*#</td><td>"&#</td><td>"\$"</td><td>"#"</td><td>"#'</td><td>"")</td></tr><tr><td>%</td><td>\$)*</td><td>"&%</td><td>*</td><td>"'\$</td><td>"*"</td><td>\$)+</td><td>" (#</td><td>"#"</td><td>"#'</td><td>"&&</td></tr><tr><td>н</td><td>\$))</td><td>\$"'</td><td>"&#</td><td>"**</td><td>"*"</td><td>\$+&</td><td>\$)\$</td><td>"(\$</td><td>"#"</td><td>"#*</td></tr><tr><td>\$</td><td>\$+&</td><td>\$)"</td><td>\$'''</td><td>"(&</td><td>\$+*</td><td>"*\$</td><td>" * "</td><td>\$+*</td><td>"("</td><td>"\$#</td></tr><tr><td>#</td><td>\$%(</td><td>\$+'</td><td>\$+#</td><td>\$""</td><td>"(\$</td><td>\$+'</td><td>"' &</td><td>··· %</td><td>\$+*</td><td>"&&</td></tr><tr><td>&</td><td>"*(</td><td>\$)+</td><td>"')</td><td>"*+</td><td>\$%''</td><td>"&"</td><td>" <b>*</b> "</td><td>"(*</td><td>"*\$</td><td>\$+'</td></tr><tr><td>(</td><td>"'+</td><td>*** %</td><td>\$))</td><td>"()</td><td></td><td>\$)&</td><td>"#)</td><td>"*#</td><td>"(*</td><td>*** %</td></tr><tr><td>1</td><td>"&)</td><td>"'\$</td><td>"("</td><td>\$+"</td><td>" (%</td><td>"(\$</td><td>\$+"</td><td>''#&</td><td></td><td>"(#</td></tr><tr><td>*</td><td>"&*</td><td>''\$&</td><td></td><td>"&+</td><td>\$+*</td><td>"'\$</td><td>"(#</td><td>"*(</td><td>"##</td><td>"(&</td></tr><tr><td>)+</td><td>%*#</td><td>"(\$</td><td>"\$%</td><td>"')</td><td>"#(</td><td>"*"</td><td>'' \$</td><td>""#</td><td>\$+#</td><td>"#+</td></tr><tr><td>))</td><td>''\$%</td><td>%*(</td><td>"&+</td><td>""&</td><td>"')</td><td>''#\$</td><td>\$++</td><td>""#</td><td>"(*</td><td>"*"</td></tr><tr><td>)%</td><td>%' *</td><td></td><td>%*'</td><td>"#'</td><td>""+</td><td>"(*</td><td>"##</td><td>\$+%</td><td>"*+</td><td>"'+</td></tr><tr><td>!,-,)%,./012</td><td>\$3' +*</td><td>\$3' ' &</td><td>\$3' #(</td><td>\$3*\$+</td><td>\$3*#'</td><td>\$3* (#</td><td>\$3*)(</td><td>\$3*+'</td><td>\$3' &''</td><td>\$3(#'</td></tr><tr><td><math>1/56780 \cdot 8708 \cdot 18_{-}</math></td><td>5~77 17@//7.1%+</td><td>) *_%⊥ B101 1·</td><td>/()+D)D) *</td><td></td><td></td><td></td><td></td><td></td><td></td><td></td></tr></tbody></table>							

4/56789,,: 8228;28<,=5>2!7,47@//2;A,%+)\*-%+,B101,1;,/C,)+D)D)



7Ľ;







#### Historical Enrollment

- K–5 down 282 students
- 6-8 up 27 students
- 9-12 up 204 students

Peak elementary enrollment was in 2008-09 at 2,480 (almost 400-student difference)


@%77%37%=8A><7268B6C5573 12345"26#789: "577; %: 48<=8! "#\$%8! "5>?									
! "#\$% &' (')(( &' (()(& &' (&)(* & &' (*)(+ & &' (+)(, & &' (,)(- & &' (-)(. & &' (.)(/ & &' (/)(0 & &' (0)&'									







#### Private/Parochial Enrollment – down 36 students

	1 1								
!''#\$%&%'	()*(+	(),	()(/0	()(./	()(1,	()(2/	()***	()*(,	()(/*
34%#56#\$%&%'	1	*	,	2	2	2	*		/
78&''9#: 5%&;	()**-	(), -1	()(/0	()(-*	()(12	()(.*	()**2	()*(.	()(+,
\$548<'=##>?\$?)#@&AA& <b4a' %%a#="">' C&amp;8%D' '' %#56#?94&lt;&amp;%E5''</b4a'>									




1 %22%32%4567829:5; :<==23									
	6"9>#?%@6#"=:<9#25;:<==25AB"=22C%B?5#356%":%B?#D%5=E5F=?#25;:<==25AB"=22C%B?								
! "#\$%	&'(')((	&'(()(&	&' (&)(*	&' (*)(+	&'(+)(,	&'(,)(-	&'(-)(.	&' (.)(/	&'(/)(0
!"#\$%&'(!%")*+#%,*+)),	/0112	/0324	/0/56	/0/21	/0/47	/0/81	/0117	/01/8	/0/93
: ',,';,'<-!=>,#**+)),;	70539	70552	70584	70973	70985	70948	709/4	70935	70526
?) &%,	20368	81986	20373	20/31	20/61	20/14	20/7/	20/16	20386
!'"*'@&%A' 13B /5B 13B /9B /9B /9B 13B 13B 13B 13B									
.)="*'CDE.E0-F%;;%*+=;'&&;	-D'G%"&H'@&-)	I-EJ=*%&#)@0-:	',,';,'<-!=>,	#* *+)),;					







#### Birth Counts – indicator of future K, 2018 all-time low


!'''#	!\$"
!""\$	! %&
! '' ''%	!#!
i	!#!
!""(	!)#
!")"	!*)
!"))	! "*
!")!	!!"
!")&	!"(
!")*	!!"
!")#	į "'
!")\$	)('
!")%	)(\$
!")'	)\$#
• /	) + "







#### General Demographics





#### General Demographics







72'GQ

#### General Demographics

! ''##''\$#''%&' ()# <sup>*</sup> +&, +#\$	/012&3\$4*564''\$	/0/7&' 8. 9''+4*. : \$	; -6: <"&/012=/7	;-6:<"&/012=/7&?@
	•	•		




72'G[





Overall population is projected to increase over the next 5 years by 2%.

## Areas in red are projected to decline.




72'G<




School age population is projected to decrease over the next 5 years by 2%.


Areas in yellow are projected to increase over that same time period.




772'G; UG\



## The median age is projected to increase from 38.6 to 39.3 (or 2%).




772'GOUGN




The median income is projected to stay the same although all areas of the map will exceed \$150,000.






#### Demolition vs. Building Permits – fairly even (619 vs. 624)


	Î			
!'''#	\$%	\$#	&	н
! "&"	'(	' (	ļ	\$
! ''&&	')	' *	н	н
! ''&!	)&	)&	н	н
!''&\$	)"	)"	н	п
! ''&'	*%	('	н	! *
! "&*	#*	#\$	\$	\$
!"&(	• %*	%'	I	н
!"&)	*)	* '	ļ	
•	-			






#### New Housing Development, Non-40B


Wellesley Office Park -






#### New Housing Development, 40B Projects 144 potential units


В	D	EL G	D	C	А	C	D	В	В	В
В										






New Housing Development & Student Yield


- Multi-family national average is .21 for grades K-12
- For "large" multi-family (20+ units), the average is .167
- In other words, for every 100 units, the expected student yield is between 17 and 21 students.
- With 738 units, the projected number of students would be between 123 and 155 students.






#### Wellesley Housing Developments – average yield .22


-	1 *‱*,%*2&3''(,4	+5&6*7*%'89*+#,
!"#\$#%&' ()*+, "*/01	23	34
5677"#*+, "*408	94	: 4
; 6<-*+, "*=0:3	94	::
! ''#\$%'#()*+#,		/0







#### Comparable Districts – average yield .19


	!""#\$%&	' ''() * ++#	, ++/#	01+2-
	! ''#\$%&'()*+&\$(, <i>#</i> *-/	0''&(1#2%&'	! 3-43\$. (5&6'	,*-43%-(733.'
8(39(: -*; '	<=>	<=>	<=>	?@=
!"#\$#‰' ()*+,"*/01	2	34	43	56
7899"#*+, "*402	1	55	35	5:
; 8<-*+, "*6053	=	55	33	>
3+)%245)6#''-)( <b>{(</b> D2				






Survival Ratios – Ratios for grades K-3 exceed 100% on average; the others range between 97.5 & 99.8%.






#### Moderate Projections – decrease of 569 students

! "#\$%	&'()*&'+ ,/#0	&'&'*&(	&' &(*&&	&' &&*&1	&' &1*&2	&' &2*&3	&' &3*&4	&' &4*&5	&' &5*&6	&' &6*&)	&'&)*1'
!	1&5	''#\$	''%&	''%'	#(%	#))	#))	#))	#))	#))	#))
%	11(	"&"	"&&	"#\$	''#&		''%''	''%''	''%''	''%''	''%''
#	144	''&%	"+#	"++	""\$		#\$'	"##	"##	"##	"##
п	13)	"*"	"&"	"+(	''+\$	''&%	""(	#\$+	"#*	"#*	"#*
&	123	"++	"(*	"&"	"+"	"+*	"")	""&	#\$"	"#"	"#"
+	144	"&*	"+)	"*"	"&&	"+*	"+)	''&%	*	#\$"	"#*
(	2' 6	"(*	"&"	"+"	"(#	*	"&(	''&%	''#&	''#%	#*'
*	16&	&'\$	"(*	"&"	"+"	"(#	*	"&(	''&%	''#&	''#%
\$	153	"*(	&' %	" (#	""\$	"&*	"+(	%	''&%	""+	''%)
)	154	"*#	"*"	")\$	"+\$	""+	"&&	"+"	''#\$	""\$	""#
%'	13'	''\$#	"*\$	"*)	&' &	"(&	''&'	"+'	"+)		"&"
%%	1)1	"&)			"**		"("		"&)		
		")(		''\$&		"\$'		"((		"+16	530 <b>6</b> 2,9941663000.993



72'9[

72'9[





### Moderate Projections by grade group

- -183 in Elementary School
- -225 in Middle School
- -131 in High School


! "#"\$	‰' ()	%&' *+	%&',%	-&+*(	-&+, '	-&+%,	-&(+)	-&((-	-&(, *	-&+
, "#" (	-&-\$-	-&	-&'\$(	-&'\$.	-&'),	-&'.+	-&' - (	-&'',	+('	+-'
+"#"-%	-&)++	-&) (.	-&\$. (	-&\$-(	-&) (%	-&)\$.	-&)'(	-&. **	-&. (-	-&.,(
! "#"-%"/0123	)&*.)	)&, *.	)&, \$(	)&\$)+	)&)((	)&)-(	)&. %'	)&%,)	)&%%(	)&-(+

4056789": 51568/; <=>






#### Low Projections - decrease of 930 students




72'0:






#### Low Projections by grade group -351 Elementary Schools -324 Middle School -255 High School

8%00%90%:+; /<0=-+>-?@@09												
; "@#%%\$+BC"@@D%C.+<:+! "#\$%+! "@/E+*+F@G												
! "#\$%	&' ()*&'+ ,/#0	&'&'*&(	&' & (*&&	&' &&*&1	&' &1*&2	&' &2*&3	&' &3*&4	&' &4*&5	&' &5*&6	&' &6*&)	&'&)*1'	
! "#"\$	&7')2	%&' ()	*&++%	*&+(+	*&, ()	*&-+,	*&-\$+	*&-%.	*&-*.	*&-'.	*&-)(	
. "#",	(7(43	*&*(.	*&',*	*& *.	*&''\$	++%	+, *	+\$(	+(\$	+' -	,)*	
+"#"*%	(12))	*&),.	*&)\$-	*&)+\$	*&)\$+	*&)'.	*&(. %	*&('\$	*‱.+	*‱.)	*‱))	
! "#"*%"/0123	27536	)&.\$.	)&\$('	)&)\$'	) &%+,	)&*+.	)&*'%	(&+,)	(&+%'	(&,	(&, %,	
4056789": 51568/; ⇐>												







#### High Projections - decrease of 296 students

8%00%90%:+; /<0=-+>-?@@09												
; "@A%%\$+BC"@WD%C.+*+E=F?												
! "#\$%	&' ()*&' + ,/#0	&'&'*&(	&' &(*&&	&' &&*&1	&' &1*&2	&' &2*&3	&' &3*&4	&' &4*&5	&' &5*&6	&' &6*&)	&' &)*1'	
!	1&5		"#\$	"#"	%&''	*** %	*** %	*** %	*** %	*** %	*** %	
#	11(	"(\$	")%	""&		%*#	''%#	''%#	''%#	''%#	''%#	
%	144	"((	"&%	"&*	")#	"(\$	%+%	"")	"")	"")	"")	
11	13)	"\$(	")%	"&+	"\$)	")\$	")"	%+*	" (%	"(%	" (%	
(	123	''&#</td><td>''\$\$</td><td>"))</td><td>''\$%</td><td>''\$*</td><td>"&'</td><td>"))</td><td></td><td>"((</td><td>"((</td></tr><tr><td>)</td><td>144</td><td>")'</td><td>"&&</td><td>"*%</td><td>")+</td><td>''\$+</td><td>"*(</td><td>"&)</td><td>"&#</td><td>"' (</td><td>")'</td></tr><tr><td>&</td><td>2'6</td><td>''\$#</td><td>"(+</td><td>"&%</td><td>"\$)</td><td>")'</td><td>"&\$</td><td>"&&</td><td>"(*</td><td>"()</td><td>%+'</td></tr><tr><td>\$</td><td>16&</td><td>(' +</td><td>''\$%</td><td>")'</td><td>"&"</td><td>''\$&</td><td>")#</td><td>"&+</td><td>"&\$</td><td>"(+</td><td>"(&</td></tr><tr><td>*</td><td>153</td><td>"*"</td><td>(' *</td><td>"\$#</td><td>"(+</td><td>"&%</td><td></td><td>"(+</td><td></td><td>"&&</td><td>"(*</td></tr><tr><td>+</td><td>154</td><td>''\$)</td><td>"*"</td><td>('\$</td><td>"\$'</td><td>"(+</td><td>"&#</td><td>"\$(</td><td>"(+</td><td>"&\$</td><td>"&)</td></tr><tr><td>#'</td><td>13'</td><td>"*)</td><td>"*"</td><td>"*+</td><td>(#\$</td><td>"\$+</td><td>")\$</td><td>"\$'</td><td>"*%</td><td>")\$</td><td>"\$)</td></tr><tr><td>##</td><td>1)1</td><td>")'</td><td>"*)</td><td>"*(</td><td>"*+</td><td>(#\$</td><td>"\$+</td><td>")\$</td><td>"\$'</td><td>"*"</td><td>")*</td></tr><tr><td>#%</td><td>16'</td><td>"+&</td><td>")"</td><td>"**</td><td>"*\$</td><td>"+"</td><td>(%'</td><td>"*%</td><td>"&'</td><td>"\$"</td><td>"*&</td></tr><tr><td>! ,-,#%,. /012</td><td>27536</td><td>(3\$\$)</td><td>(3\$)&</td><td>(3\$\$(</td><td>(3\$' "</td><td>(3&\$'</td><td>(3&%#</td><td>(3) ("</td><td>(3)'(</td><td>(3(**</td><td>(3(&%</td></tr><tr><td>1/56780 · 50568 · -></td><td></td><td></td><td></td><td></td><td></td><td></td><td></td><td></td><td></td><td></td><td></td></tr></tbody></table>										

4/56789,: 50568. ; <=>





# ; -40<&=. (>

